Eastern Arizona Counties Association (ECO) Rural-Metro Equity Map - Mod 3

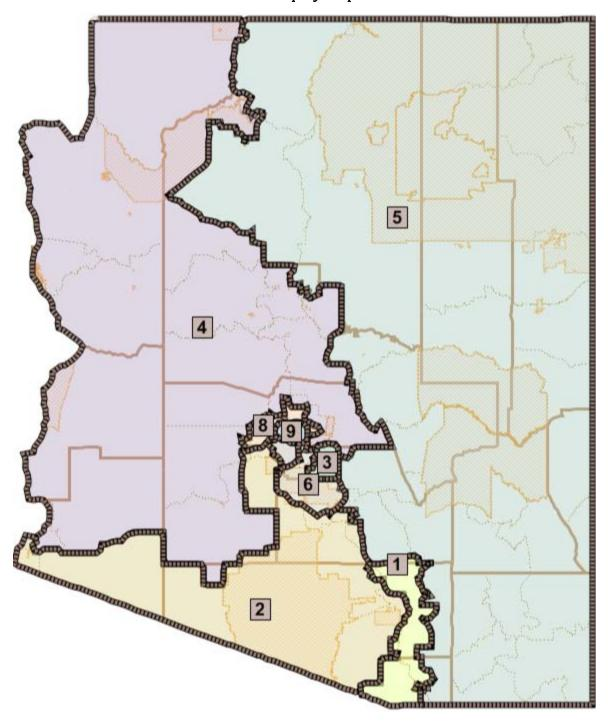


Figure 1 - Entire State View

Eastern Arizona Counties Association (ECO) Rural-Metro Equity Map - Mod 3

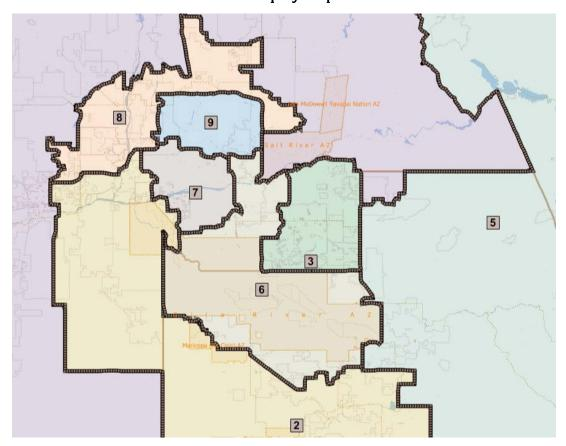


Figure 2 - Valley Detail View

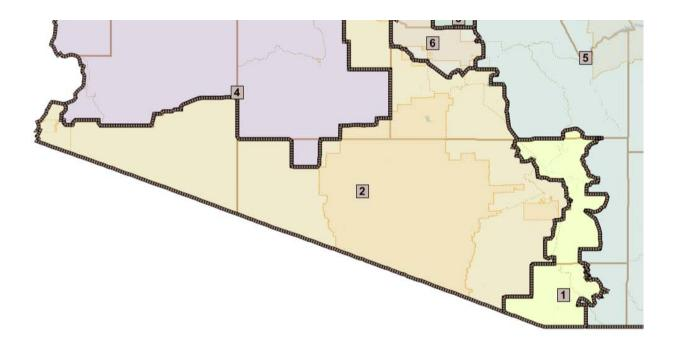


Figure 3 - Yuma & Tucson View

Eastern Arizona Counties Association (ECO) Rural-Metro Equity Map - Mod 3

							%									TOTAL	% TOTAL
		Deviation	Deviation % Deviation	TOTAL	%	HISPANIC	HISPANIC	WHITE	% WHITE	BLACK	% BLACK	INDIAN	% INDIAN	OTHER	% OTHER	MINORITY	MINORITY
DISTRICT	TOTPOP	From Ideal	From Ideal	VOTER	VOTER	VOTER	VOTER	VOTER	VOTER	VOTER	VOTER	VOTER	VOTER	VOTER	VOTER	VOTER	VOTER
1	715,094	-4,870	%69'0-	560,111	78.86%	126,815	22.64%	386,659	%80'69	17,101	3.05%	4,556	0.81%	17,333	3.09%	165,805	29.60%
2	705,029	5,195	0.73%	498,478	70.19%	257,183	51.59%	184,669	37.05%	20,377	4.09%	17,822	3.58%	12,812	2.57%	308,194	61.83%
3	711,618	-1,394	-0.20%	513,152	72.25%	74,423	14.50%	391,353	76.26%	14,314	2.79%	3,880	0.76%	22,985	4.48%	115,602	22.53%
4	709,757	467	%10.0	561,550	79.07%	76,779	13.67%	452,697	80.62%	6,555	1.17%	11,576	2.06%	7,358	1.31%	102,268	18.21%
5	705,570	4,654	%99'0 1	523,551	73.72%	94,809	18.11%	302,678	57.81%	10,990	2.10%	101,164	19.32%	7,405	1.41%	214,368	40.95%
9	710,045	179	0.03%	541,746	76.28%	115,415	21.30%	350,250	64.65%	25,774	4.76%	15,823	2.92%	25,799	4.76%	182,811	33.74%
7	712,225	-2,001	-0.28%	477,837	67.28%	279,046	58.40%	128,707	26.94%	41,648	8.72%	10,083	2.11%	12,738	2.67%	343,515	71.89%
00	711,726	-1,502	-0.21%	539,246	75.93%	70,109	13.00%	423,396	78.52%	17,036	3.16%	2,948	0.55%	19,425	3.60%	109,518	20.31%
6	710,953	-729	-0.10%	547,332	77.06%	96,624	17.65%	397,486	72.62%	18,454	3.37%	7,355	1.34%	20,222	3.69%	142,655	26.06%
TOTALS	6,392,017			4,763,003	74.51%	1,191,203	25.01%	3,017,895	63.36%	172,249	3.62%	175,207	3.68%	146,077	3.07%	1,684,736	35.37%
						Registe	Registered Voter Info	r Info									
			Districts	æ	R%	D	%Q	0	%0	Ħ	Balance						
			1	133,695	35.01%	133,879	35.06%	114,336	29.94%	381,910	-0.05%						
			2	62,747	22.66%	120,141	43.39%	94,027	33.96%	276,915	-20.73%						
			3	174,613	44.61%	90,394	23.09%	126,433	32.30%	391,440	21.52%						
			4	165,351	42.37%	92,235	23.64%	132,656	33.99%	390,242	18.74%						
			5	116,679	31.44%	145,263	39.15%	109,131	29.41%	371,073	-7.70%						
			9	122,610	34.43%	108,851	30.56%	124,697	35.01%	356,158	3.86%						
			7	40,226	17.76%	102,895	45.43%	83,394	36.82%	226,515	-27.67%						
			8	169,631	42.61%	99,773	25.06%	128,666	32.32%	398,070	17.55%						
			6	153,773	39.19%	113,532	28.94%	125,028	31.87%	392,333	10.26%						
			CLATOT	4 400 000		000000		000000		0 404 000							